# Multi-Asset Perspectives: Bond Market Boxes Out the Fed After Errant Bank Shot



Paul Zemsky, CFA Chief Investment Officer, Multi-Asset Strategies



Barbara Reinhard, CFA Head of Asset Allocation, Multi-Asset Strategies

An unexpected shock in the banking sector has stress-tested the economy and policymakers. Both initially passed. But the impact on lending and credit conditions remains unclear and increases the likelihood of a mistake by the Fed going forward.

## Tactical indicators



#### Economic growth (mixed)

Housing and manufacturing are struggling, with U.S. PMIs moving deeply into contraction (46.3 in March), but the service sector continues to expand. We see early signs of weakness in the labor market, which is the last factor prolonging inflation and averting recession.



#### Fundamentals (neutral)

Consensus earnings expectations for 2023 and 2024 seem optimistic but well understood by market participants. We forecast S&P 500 Index earnings will be ~\$200 per share for full-year 2023.



#### Valuations (negative)

Falling bond yields make equities relatively attractive, but U.S. valuations are not cheap. The equity risk premium is still above its long-run average.



#### Sentiment (positive)

Market based sentiment indicators are generally bearish, a contrarian "buy" indicator.

### Quick take

- After the banking sector shock in March, FOMC projections and the fed funds futures markets imply starkly different interest rate paths for 2023. The former suggest further hikes are on the horizon, whereas the latter suggest multiple rate cuts.
- Service sector inflation persists. Sticky prices tied to tight labor markets and strong wages have supported consumer spending and propped up GDP. There are signs service inflation is starting to decelerate. The question is: Can inflation fall faster than nominal GDP? If it can, we might be able to avoid a recession this year.
- U.S. equity market fundamentals are neutral. Revenues and margins are under pressure for some sectors, but there has been a lot of right-sizing of resources in the technology sector, which has been a leader this year. Earnings will struggle to meet estimates but the trough will come sooner than the consensus expects.
- Concerns are brewing that sticky inflation and declining money growth could stifle recent European equity outperformance. European stocks have caught some lucky breaks, e.g., a warm winter and subdued energy prices, but back-to-back quarters of negative GDP growth and lack of progress with structural challenges underscore risks.
- Currency dynamics could diverge by country, with emerging market currencies better positioned to strengthen, but the United States' perceived "safe-haven" status still supports the U.S. dollar.
- We continue to favor high quality fixed income given high base rates, reasonable spreads and risks of impending recession.



#### Portfolio positioning

Fundamentals appear mixed, but lower bond yields and the disinflationary impulse from 2022 monetary policy tightening should provide near-term support to risk assets. Voya recommends balancing risk-seeking positions with high quality tilts.

Equities	Overweight			
U.S. large cap	0-0-●	Larger U.S. firms are better positioned to withstand prolonged inflationary pressures and have more durable earnings stre than companies of other sizes or regions.		
U.S. small cap	0-0-●	Small caps continue to trade at a sizable discount to large caps but probably will lag in a risk-off period, given their exposure to regional banks, which are vulnerable to further weakness.		
International	0-0-0	Europe's recent equity market performance has become detached from fundamentals and Japan faces a difficult moneta policy crossroads with uncertain, but probably unfavorable outcomes either way.		
Emerging markets	$\bigcirc - \bigcirc - \bigcirc$	China's reopening has jump started activity and recent regulatory developments could prove to be positive for investors, but geopolitical overhang keeps us neutral. The U.S. dollar could be a swing factor that shifts us long.		
REITs	0-0-0	REITs are battered and beaten, but the near-term outlook for commercial real estate is still unfavorable.		
Commodities	0-0-0	Precious metals may provide some diversification, but the basket approach should struggle in a global slowdown or recession.		
Fixed income	Underweight			
US core	0-0-●	Investment grade fixed income offers attractive carry with reasonable risk and provides a degree of protection against reasonable risk and provides a degree of protection against reason. Duration is less appealing after a big drop in yields.		
Inflation (TIPS)	0-0-0	Disinflation is underway, but TIPS curve is too expensive, especially on the front end.		
Non-investment grade	0-0-0	High yield spreads have widened and should provide cushion for patient investors. Any default cycle because of tightenin lending standards should be mild.		
International	0-0-0	Low relative yields and stiff inflation headwinds from Europe keep us favoring U.S. fixed income. Emerging market debt looks more interesting.		

Underweight 🔵 Neutral 🔵 Overweight 🔵

#### Investment outlook

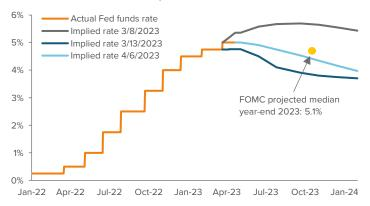
Just over a year into one of the most aggressive Fed tightening cycles ever, in which the target interest rate has been increased from near zero to approximately 5%, financial stability – or the perceived lack thereof – has come to the forefront of policymakers' and investors' dashboards. The Fed's theoretically simple but practically perplexing dual mandate of full employment and price stability has been made even more difficult by the sudden distress reverberating across certain segments the banking industry. While the Fed stepped in to provide banks with liquidity, further weaking in the financial system is plausible.

Given this risk and the expected tightening of lending standards – particularly by smaller banks that have seen deposits dwindle – **market participants now believe the hiking cycle is nearly over and cuts are coming in the back half of this year.** This marks an abrupt change from the beginning of March (Exhibit 1). Absent a collapse in commercial real estate or some other systemic shock, we think the Fed is unlikely to lower interest rates any time soon with inflation roughly three times its target. Instead, we expect the Fed to raise rates one or two more times and then enter a holding pattern around 5.5%, hoping that the relatively restrictive monetary conditions continue to gradually cool demand and ultimately prices, without spurring a financial meltdown.

We believe the key to taming inflation lies in the service sector. Prices here have been sticky because labor markets remain tight and wages strong, helping support consumer spending. We do, however, see softening in these related areas. U.S. job openings

#### Exhibit 1. Market implied policy rates forecast cuts before year-end

Fed funds rate curve, actual and implied future curves



As of 4/6/23. Source: Bloomberg, Federal Open Market Committee projections materials (https://www.federalreserve.gov/monetarypolicy/fomcprojtabl20230322.htm).

have declined more than 10% since the start of the year and are fewer than 1.7 times the number of job seekers, which is down from more than two times late last year. Average hourly earnings growth are declining toward their long term average (Exhibit 2). Recent layoffs have been skewed towards white collar jobs, which tend to be higher paying. Combine that with lower net worth from falling financial asset prices and spending is likely to continue declining. What's more, none of this recent data reflects the fallout from the banking industry issues. Together, these forces should weigh on services inflation. Whether inflation slows faster than the expected slowing in nominal GDP is unclear. If it does, we might be able to avoid an outright recession this year.

With the economy potentially headed for a contraction, it will be difficult for companies to grow revenue. Profit margins are also under attack from tighter financial conditions. Yet earnings estimates priced into stocks still forecast healthy growth for the full year (Exhibit 3). This appears overoptimistic given the current macro backdrop. However, there has been a lot of right-sizing of resources in the technology sector, which has been a leader this year. Earnings are going to struggle to meet estimates, but we think the trough will be earlier than sell-side forecasts and the market could look past the worst of it given that the earnings recession is already well understood on the buy side. Bond yields have declined significantly since the beginning of March, and we think inflation will fall below 4% faster than consensus estimates. As a result, equities could outperform in the near-term.

Accordingly, we have been tactically long U.S. large cap stocks with a tilt toward growth, which we think should receive a scarcity premium in this low growth world and could disproportionately benefit in the event of a reversal rally. Our medium-term view of U.S. stocks is less sanguine, so we are holding this position loosely. Our portfolios retain home-country biases with our largest underweight to international developed markets, primarily due to our unfavorable opinion of Europe. European stock markets dodged the winter weather bullet, but their unenviable situation appears little changed other than that they significantly outperformed over the last six months and the world seems to have gotten more comfortable with never-ending war in the eastern bloc, which makes us uncomfortable. Sticky inflation, declining money supply and back-to-back quarters of GDP contraction keep us from shifting our stances in the region. Japan looks better, but not great; after more than six years, it seems ready to abandon or significantly relax yield curve control. This would strengthen the yen but its impact on stocks is less obvious.

We prefer international emerging market stocks over international developed markets. Economic activity in China undoubtedly has picked up and may be one of the few global growth bright spots. Alibaba's recent breakup suggests that the country's hulking regulatory apparatus has evolved to limit local big-tech firms' power while also preparing to release them back into growth mode. Nonetheless, we need more clarity around this and other simmering geopolitical matters to get confident with China. The other main driver of any broad emerging market investment is the direction of the U.S. dollar. The potential for an unwinding of recent U.S. dollar headwinds, including lower forward rate differentials (Exhibit 4) and negative relative economic momentum (Exhibit 5) could drive a reversal, but high starting valuations neutral positioning makes us believe the dollar will trade in a fairly tight range this year versus a trade-weighted basket. Nonetheless, positive growth differentials in developing countries, and fewer inflation problems, may help their currencies gain ground against it.

#### Exhibit 2. Employee earnings estimates forecast healthy growth for 2023



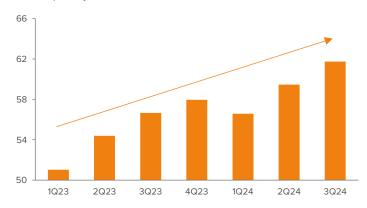
U.S. average hourly earnings for all employees, year over year change



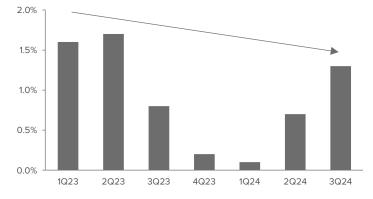
Real bond yields remain positive and present a compelling alternative to stocks. We are most drawn to corporate bonds and select investment-grade securitized issues, which offer considerable carry at reasonable risk and complement our long U.S. equity positioning. We have been reducing our duration tactically as yields have moved lower this year with signs of disinflation taking hold. There are juicy income plays among borderline distressed areas such as low quality commercial mortgage-backed securities, but we expect more defaults on the horizon. Overall yields appropriately compensate investors for the level of risk, but it's not a good time to get greedy.

#### Exhibit 3. Corporate earnings estimates forecast healthy 2023 growth despite economic headwinds

S&P 500 quarterly EPS estimates, U.S. dollars



Real GDP year over year estimates



As of 4/18/23. Source: Bloomberg

#### Exhibit 4. Recent U.S. dollar headwinds could unwind

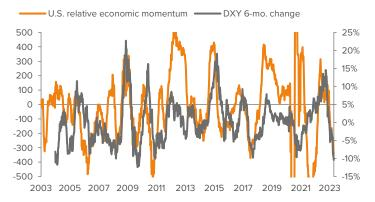
Implied change in G10 central bank interest rates, basis points

Currency	3 Mos	6 Mos	12 Mos	24 Mos
U.S. dollar	-2	-32	-134	-209
Euro	41	48	5	-49
Yen	3	7	12	30
British pound	32	37	-17	-71
Canadian dollar	3	-4	-97	-162
Australian dollar	10	2	-11	-50
New Zealand dollar	10	-6	-93	-168
Swiss franc	31	54	48	42
Norwegian krone	68	74	41	-22
Swedish krone	42	68	23	-50

As of 4/17/23. Source: Bloomberg. Table data represent three-month overnight index swap forward curves.

# Exhibit 5. Better than expected international growth differentials have moved against the U.S. dollar

U.S. relative economic momentum versus U.S. dollar index (DXY) sixmonth change



As of 4/17/23. Source: Citigroup, Bloomberg, Voya Investment Management. Relative economic activity momentum is the differential between U.S. Citigroup economic momentum indexes and composite of Citigroup economic momentum indexes of the major components of the U.S dollar index peer basket (euro, yen, British pound, Canadian dollar) countries/regions as a proxy for international growth momentum. Data covering 4/17/21 – 3/11/22 were impacted by the extreme outlier Covid period, the making indicator for this period less useful.

#### Multi-Asset Strategies and Solutions team

Voya Investment Management's Multi-Asset Strategies and Solutions (MASS) team, led by Chief Investment Officer Paul Zemsky, manages the firm's suite of multi-asset solutions designed to help investors achieve their long-term objectives. The team consists of 25 investment professionals who have deep expertise in asset allocation, manager selection and research, quantitative research, portfolio implementation and actuarial sciences. Within MASS, the asset allocation team, led by Barbara Reinhard, is responsible for constructing strategic asset allocations based on its long-term views. The team also employs a tactical asset allocation approach, driven by market fundamentals, valuation and sentiment, which is designed to capture market anomalies and/or reduce portfolio risk.

#### Past performance does not guarantee future results.

This market insight has been prepared by Voya Investment Management for informational purposes. Nothing contained herein should be construed as (i) an offer to sell or solicitation of an offer to buy any security or (ii) a recommendation as to the advisability of investing in, purchasing or selling any security. Any opinions expressed herein reflect our judgment and are subject to change. Certain of the statements contained herein are statements of future expectations and other forward-looking statements that are based on management's current views and assumptions and involve known and unknown risks and uncertainties that could cause actual results, performance or events to differ materially from those expressed or implied in such statements. Actual results, performance or events may differ materially from those in such statements due to, without limitation, (1) general economic conditions, (2) performance of financial markets, (3) interest rate levels, (4) increasing levels of loan defaults, (5) changes in laws and regulations and (6) changes in the policies of governments and/or regulatory authorities.

The opinions, views and information expressed in this commentary regarding holdings are subject to change without notice. The information provided regarding holdings is not a recommendation to buy or sell any security. Fund holdings are fluid and are subject to daily change based on market conditions and other factors.

The distribution in the United Kingdom of this Market Insight and any other marketing materials relating to portfolio management services of the investment vehicle is being addressed to, or directed at, only the following persons: (i) persons having professional experience in matters relating to investments, who are "Investment Professionals" as defined in Article 19(5) of the Financial Services and Markets Act 2000 (Financial Promotion) Order 2005 (the "Financial Promotion Order"); (ii) persons falling within any of the categories of persons described in Article 49 ("High net worth companies, unincorporated associations etc.") of the Financial Promotion Order; and (iii) any other person to whom it may otherwise lawfully be distributed in accordance with the Financial Promotion Order. The investment opportunities described in this Market Insight are available only to such persons; persons of any other description in the United Kingdom should not act or rely on the information in this Market Insight.

In addition, please be advised that Voya Investment Management is a non-Canadian company. We are not registered as a dealer or adviser under Canadian securities legislation. We operate in the Provinces of Nova Scotia, Ontario and Manitoba based on the international adviser registration exemption provided in National Instrument 31-103. As such, investors will have more limited rights and recourse than if the investment manager were registered under applicable Canadian securities laws.

The Capital Markets Authority and all other Regulatory Bodies in Kuwait assume no responsibility whatsoever for the contents of this Market Insight and do not approve the contents thereof or verify their validity and accuracy. The Capital Markets Authority and all other Regulatory Bodies in Kuwait assume no responsibility whatsoever for any damages that may result from relying on the contents of this Market Insight either wholly or partially. It is recommended to seek the advice of an Investment Advisor.

Voya Investment Management does not carry on a business in a regulated activity in Hong Kong and is not licensed by the Securities and Futures Commission. This Market Insight is issued for informational purposes only. It is not to be construed as an offer or solicitation for the purchase or sale of any financial instruments. It has not been reviewed by the Securities and Futures Commission.

Voya Investment Management accepts no liability whatsoever for any direct, indirect or consequential loss arising from or in connection with any use of, or reliance on, this insight, which does not have any regard to the particular needs of any person. Voya Investment Management takes no responsibility whatsoever for any use, reliance or reference by persons other than the intended recipient of this insight. Any prices referred to herein are indicative only and dependent upon market conditions. Past performance is not indicative of future results. Unless otherwise specified, investments are not bank deposits or other obligations of a bank, and the repayment of principal is not insured or guaranteed. They are subject to investment risks, including the possibility that the value of any investment (and income derived thereof, if any) can increase, decrease or in some cases be entirely lost, and investors may not get back the amount originally invested. The contents of this insight have not been reviewed by any regulatory authority in the countries in which it is distributed. The opinions and views herein do not take into account your individual circumstances, objectives, or needs and are not intended to be recommendations of particular financial instruments or strategies to you. This insight does not identify all the risks (direct or indirect) or other considerations which might be material to you when entering any financial transaction. You are advised to exercise caution in relation to any information in this document. If you are in doubt about any of the contents of this insight, you should seek independent professional advice.

This material may not be reproduced in whole or in part, in any form whatsoever, without the prior written permission of Voya Investment Management.

©2023 Voya Investments Distributor, LLC • 230 Park Ave, New York, NY 10169 • All rights reserved.

IM2862143 • CMMC-MAP-1120 • 042523 • ex043024

